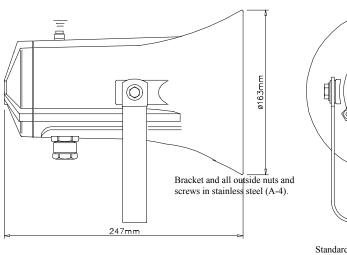


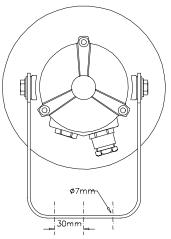


## **HS-15EExIIN(T)**

Morrison's Public Address Phone: 08 94931196

Email: sales@morrisonsav.com.au

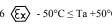


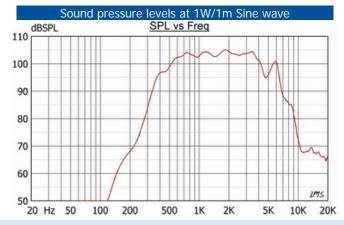


Standard model delivered with two M20 Ex approved plastic blinding plugs

CIRCUIT DIAGRAM 3 GREEN Low impedance

Primary	
nomina	I tappings
1:2	15,0 W
2:3	7,5 W
3:4	4,0 W
1:3	3,0 W
2:4	1,5 W
1:4	1.0 W





Specifications		
Material / Color	Aluminum alloy / RAL 7035	
Mounting	Bracket	
Termination	e-chamber, screw terminals	
Weight w/transformer	2,7 kg	
IP-rating	67	
Max. / min. amb. temp	50°C / -50°C	
Rated / max. power	15 W / 15 W	
SPL 1W/1m	107 dB	
SPL rated power	118 dB	
Effective freq. range	350 – 7500 Hz	
Dispersion (-6dB) 1kHz / 4kHz	140° / 30°	
Directivity factor, Q1kHz/4kHz	2,6 / 12	
Options	Impedance, colors, labels	

## **Installation, Operation and Maintenance Procedures**

- Unscrew lid, lead cable through cable gland and connect to terminal.
- If the Ex-loudspeaker is to be earthed, it must be done correctly using the specially marked screws.
- Tighten cable gland and screw lid back on with 2-3 Nm to assure IP grade.
- Fasten the bracket with three screws and ensure to use all washers in the intended position. (To isolate the main body from the bracket).
- To change the position of the loudspeaker, please adjust the bracket (by loosening / tightening the screws) as required.
- Use only certified/specified cable glands and blanking plugs.
- Standard model delivered with two M20 Ex approved plastic blinding plugs.
- The aluminum surface of the loudspeaker should be treated regularly with paint at the same interval as with other similar outdoor equipment.
- For optimum performance, always use the correct voltage / power and operate within the frequency limits as
- Do not open loudspeaker when energized.
- This loudspeaker is supplied with a two years warranty against defective workmanship.