

1XM20 cable gland

1XM20 blind plug

Cable diameter 6 - 12 mm



Phone.....+ 47 35 98 56 00

Fax.....+ 47 35 98 56 10

ENGLAND DNH WW Ltd GERMANY DNH GmbH

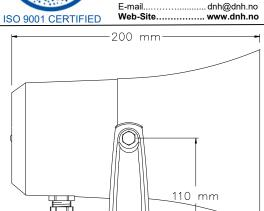
Phone...... + 44 1908 275 000

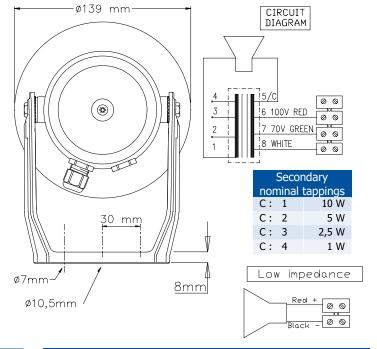
Fax.....+ 44 1908 275 100

E-mail.....dnh@dnh.co.uk

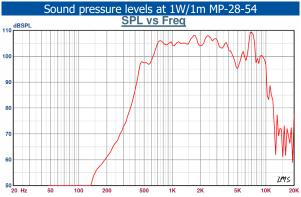
HP-10(T)

DNH Speakers Inc





All outside nuts and screws in stainless steel



Specifications	
Material / Color	Ronfalin C110 (PC+ABS) / RAL 7035
Mounting	Bracket
Termination	Screw terminal
Weight w/transformer	1,1 kg
IP-rating	66/67
Max. / min. amb. temp	90°C / -50°C
Rated power	10 W
SPL 1W/1m	107 dB
SPL rated power	117 dB
Effective freq. range	370 – 12000 Hz
Dispersion (-6dB) 1kHz / 4kHz	155° / 52°
Options	Impedance, colors, labels

Installation, Operation and Maintenance Procedures

- Unscrew lid, lead cable through cable gland, connect to terminal (70V or 100V) and select required tapping onto the transformer by moving the red wire.
- Fasten lid with a torque of 1,5 Nm.
- Fasten bracket to wall or ceiling with 1 to 3 screws. Available with stainless steel bracket
- To change the position of the loudspeaker, please adjust the bracket (by loosening / tightening the screws) as required.
- For optimum performance, always use the correct voltage / power and operate within the frequency limits as stated.
- Do <u>not</u> open loudspeaker when energized.
- This loudspeaker is supplied with two years warranty against defective materials and workmanship.

 ϵ